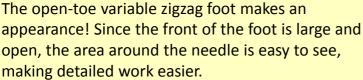
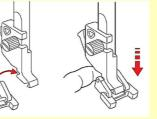


## JANOME BULLETIN

## 2. Variable Zigzag Open-toe Foot (QZ)



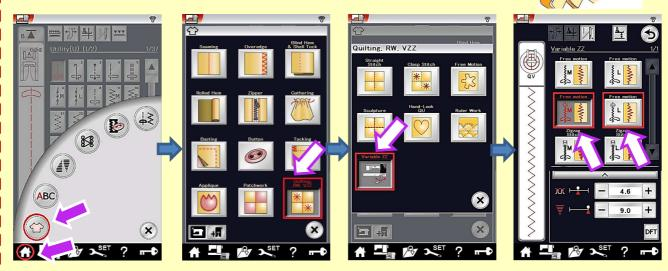
\*The attachment method for this foot is the same as the button sewing foot (T).





## **Point 1** Combining straight lines and zigzag in your work

The variable zigzag page in Sewing Applications has some convenient settings for variable zigzag sewing. The two stitches in the middle of the page are suitable for this foot.



JANOME

## Point 2 Even better visibility!

As the front of the foot is wide open, the area around the needle is very easy to see.

Ideal for sewing detailed areas and layered stitch finishing.

Note 1: Sew at slow speeds.

2017/8/7

JTM-1034

Note 2: When using a fabric that puckers, be sure to use iron-on stabilizer or quilt batting. (not sticker type) We recommend that you use the foot for flat parts that contain no basting.

Note 3: The QV foot is recommended for bulky fabric.





